

# 20A 100V SchottkyBarrierDiode

# 1 Description

Dual center tab Schottky rectifier suited for High Frequency server and telecom base station SMPS. Packaged in TO Inside the package, this device combineshigh current rating and low volume to enhance both reliability and power density of the application.

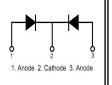
TO-220F provides insulation voltage rated at 2000V RMS from all three terminals to external heatsink.

#### 2 Features


- High junction temperature capabiliy
- Low leakage current
- Low thermal resistance
- High frequency operation

### 3 Applications

- converters
- free-wheeling diodes
- reverse battery protection
- Typical applications are in switching power



 $V_{BR} = 100V$   $V_{F(single)(Max)} = 0.85V$   $I_{F(AV) (single)} = 10A$ 



### 4 Electrical Characteristics

## **4.1 Absolute Maximum Ratings** (Tc=25 $^{\circ}$ C,unless otherwise noted)

PARAMETER		SYMBOL	VALUE	UNIT	
Peak Repetitive Reverse Voltage			$V_{RRM}$	100	V
Maximum RMS Voltage			mum RMS Voltage V <sub>RMS</sub>		V
DC Blocking Voltage			V <sub>R</sub>	100	V
Average Rectified Forward Current(single)	TO-220F T <sub>C</sub> =90℃			10	Α
Average Rectified Forward Current(double)			I <sub>F(AV)</sub>	20	Α
Repetitive Peak Surge Current(single)			I <sub>FRM</sub>	15	Α
Nonrepetitive Peak Surge Current(single) tp=8.3ms		I <sub>FSM</sub>	150	Α	
Avalanche Energy(single) L=1mH		Eas	24	mJ	
Operating Junction Temperature Range			Tj	<b>-</b> 55∼150	$^{\circ}$
Storage Temperature Range			T <sub>stg</sub>	-55~150	$^{\circ}$

#### 4.2 Thermal Characteristics

PARAMETER	SYMBOL	VALUE	UNIT
Thermal Resistance, Junction to Case-sink	R <sub>thJC</sub>	2.5	°C/W



### 4.3 Electrical Characteristics

(Tc=25<sup>°</sup>C,unless otherwise noted)

PARAMETER	SYMBOL	TEST CONDITION	MIN	TYP	MAX	UNIT
Maximum Instantaneous	V <sub>F</sub>	I <sub>F</sub> = 10A	-	0.81	0.85	V
Forward Voltage(Note 3)		I <sub>F</sub> = 10A, T <sub>C</sub> = 125℃	-	-	0.75	V
		I <sub>F</sub> = 20A	-	0.95	1.1	V
Maximum Instantaneous	I <sub>R</sub>	V <sub>R</sub> = 100V	-	2.2	100	uA
Reverse (Note 2)		V <sub>R</sub> = 100V, T <sub>C</sub> = 125°C	-	-	10	mA
Total capacitance	Ctot	V <sub>R</sub> =4V f=1MHz	-	155	-	pF
DC Blocking Voltage	$V_{BR}$	I <sub>R</sub> =100uA	105	128	-	V

#### **DEFINITIONS**

VF = Instantaneous forward voltage (pw = 300 µs, D = 2%).

IR = Instantaneous reverse current.

 $R\theta JC$  = Thermal resistance junction to case.

pw = pulse width.

D = duty cycle.

# 5 Typical characteristics diagrams

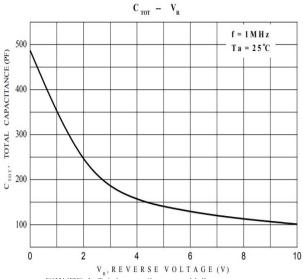


FIGURE 1. Total capacitance vs Voltage

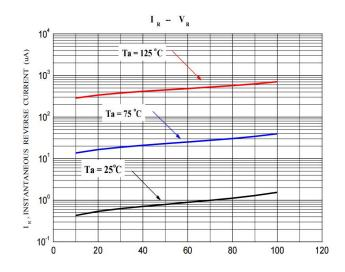


FIGURE 2. REVERSE CURRENT vs REVERSE VOLTAGE

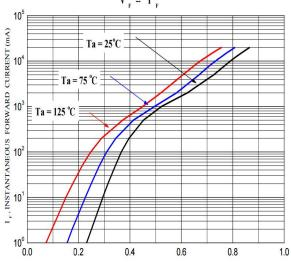


FIGURE 3. FORWARD CURRENT vs FORWARD VOLTAGE

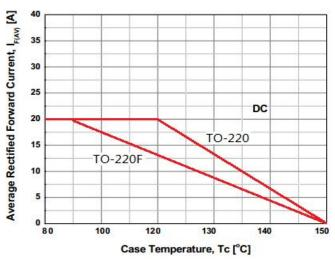


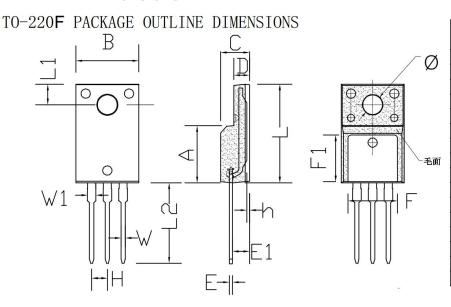
FIGURE 4. CURRENT DERATING CURVE



# 6 Product Specifications and Packaging Models

Product Model	Package Type	Mark Name	RoHS	Package	Quantity
MBRF20100CT	TO-220F	MBRF20100CT	Pb-free	Tube	1000/box

## 7 Dimensions



	0				
Complete	DimensionsIn Millimeters		DimensionsIn Inches		
Symbol	min.	max.	min.	max.	
А	8.80	9.30	0.346	0.366	
В	10.00	10.50	0.394	0.413	
С	4.30	4.90	0.169	0.193	
D	2.30	2.70	0.091	0.106	
L	15.55	16.15	0.612	0.636	
h	0.40	0.60	0.016	0.024	
L1	3.15	3.55	0.124	0.140	
L2	12.65	13.35	0.498	0.526	
W	0.70	0.90	0.028	0.035	
W1	1.15	1.55	0.045	0.061	
Н	2.54 TYP		0.100	TYP	
E	0.48	0.53	0.019	0.021	
ф	2.90	3.40	0.114	0.134	
E1	2.40	2.90	0.094	0.114	
F	7.75	8.25	0.305	0.325	
F1	7.35	7.85	0.289	0.309	

### 9 Attentions

- Jiangsu Donghai Semiconductor Co.,Ltd. reserves the right to change the specification without prior notice! The customer should obtain the latest version of the information before making the order and verify that the information is complete and up to date.
- It is the responsibility of the purchaser for any failure or failure of any semiconductor product under certain conditions. It is the responsibility of the purchaser to comply with safety standards and to take safety measures in the system design and machine manufacturing of Jiangsu Donghai Semiconductor Co.,Ltd. products in order to avoid potential risk of failure. Injury or property damage.
- Product promotion is endless, our company will be dedicated to provide customers with better products.

### 11 Appendix

## Revision history:

Date	REV.	Description	Page
2023.5.22	1.0	Original	